



AUGUST 2023

DETENTION FURNITURE CATALOG

MISSION STATEMENT

Correctional Industries is committed to maintain and expand work training programs which develop marketable job skills, instill and promote positive work ethics, and reduce the tax burden of corrections.

VISION STATEMENT

Transform lives and increase successful reentry through training and mentoring.

STANDARD COLOR CHOICES



Colors shown are reproduced as faithfully as possible within the limitations of the printing process. Please contact your Cl account executive to obtain samples.

04 DETENTION FURNITURE

- 06 Bed Frames
- 08 Bed Accessories
- 10 Mattresses
- 12 Pillows
- 13 Tables & Seating
- 17 Storage



DETENTION FURNITURE

Outfit your organization with Correctional Industries' wide selection of tables, desks, chairs, and beds. We can help you create a functional work environment in minimal space and help to increase your organization's efficiency. All of our institutional furniture products are maintenance free and made of a heavy gauge steel built to last for years.

custom solutions


Correctional Industries offers the ability to design new or modify existing products into something that is totally unique for your institution's needs. Our staff have a wealth of knowledge and can help you get started on the design and production of your new furniture installation. Call customer service or your account executive so we can help you find the best solution for your needs.





Tube Frame Bed

- Choice of standard powder coat finish
- Mattress pocket is 76.25" x 30.25"
- Bed pan is single-piece, folded and welded 12-gauge hot-rolled steel assembly
- 1.5" x 2" tubular steel legs
- 1" x 1.5" inch tubular steel cross supports
- Bolt down brackets available on request
- Pre-punched for ladders and safety rails
- Requires coupler plates for stacking (not included)
- Bunk fasteners and coupler plates included (#6511SET)





Sheet Frame Bed

- Choice of standard powder coat finish
- Mattress pocket is 76.25" x 30.25"
- Bed pan is single-piece, folded and welded
- 12-gauge hot-rolled steel assembly
- 3" formed legs, with integral bolt down plates
- Single, welded assembly
- May be punched for ladders and safety rails at no charge upon request
- Not stackable (#6513)
- Shipped knocked-down with bunk fastners included (#6513SET)

Model #	Price	Size	Beds	
6513	Call	77"D x 31"W x 14"H	1	
6513SET	Call	77"D x 31"W x 53"H	2	



Angle Frame Bed

- Choice of standard powder coat finish
- Mattress pocket is 76.25" x 30.25"
- Bed pan is single-piece, folded and welded 12-gauge hot-rolled steel assembly
- Headboard constructed from 2" x 2" steel angle
- Integral bolt down brackets
- Bolt down brackets available at no charge upon request
- Pre-punched for ladders and safety rails
- Stackable; fasteners not included (#6517)
- Bunk fasteners included (#6517SET)

Model #	Price	Size	Beds
6517	Call	77.13"D x 31.13"W x 38"H	1
6517SET	Call	77.13"D x 31.13"W x 76"H	2



(#6513SET) Bunk

(#6517SET) Bunk



Wall Mounted Bed

- Choice of standard powder coat finish
- -Single-piece bed pan is folded and welded 12-gauge hot-rolled steel assembly
- Gussets mounted beneath bed for clean appearance _ _ May be punched for ladders and safety rails at no
- charge upon request



Dormitory Bed

- Choice of standard powder coat finish --
- Polymer lined mattress pocket is 80"D x 36"W
- Two integrated drawers -
- 12-gauge steel construction -
- 14-gauge steel drawer assemblies -

Model #	Price	Size	Weight	
6514WSH	Call	82"D x 38"W x 16"H	300 lbs.	

Bed Options Guide

To better support your needs, we offer a variety of upgrades to our standard bed and bunk offerings. Using the table below, determine which options are available for your selected bed model (Choice of options are required for each order). Don't see what you're looking for? Let us help! For more information on custom designs please call your Account Executive.

(More option details on next page)

	Coupler Plates	Headboard Inserts	Drawer (Under bed)	Shelf (Under bed)	Ladder (Bunk mount)	Ladder (Wall mount)	Safety Rail	Partition (Wood)	Partition (Steel)	Knocked Down	Fully Welded
Model #	6511C	6511HB	6514D	6514S	6516	6519	6518R	6518	6518S	XXXXKD	XXXXFW
6511	Х	Х	Х	Х	Х	Х	Х	Х	Х	Х	Х
6513			Х	Х	Х	Х	Х			Х	Х
6515			Х	Х	Х	Х	Х			Х	Х
6517			Х	Х	Х	Х	Х	Х	Х	Х	Х
6514WSH											Х



Headboard Insert (pair)*

- Choice of standard powder coat finish
- .625" laminated particleboard in golden oak finish
- 16-gauge steel frame
- Provided installed if purchased with a bed (requires drilling on beds already in use)
- See chart on page 7 for bed compatibility

*Bed frame not included

Model #	Price	Size
6511HB	Call	.75"D x 26.25"W x 11"H



Under Bed Drawer*

- Choice of standard powder coat finish
- 14-gauge steel construction
- 2 drawers fits beneath standard beds
- Beds built with drawers stand 2" taller
- See chart on page 7 for bed compatibility

*Bed frame not included

Model #	Price	Size
6514D	Call	22"D x 19"W x 10"H



Under Bed Shelving*

- Choice of standard powder coat finish
- 14-gauge steel sheet
- .25" steel angle
- Attached to bed at time of manufacture
- Beds built with shelving stand 2" taller
- See chart on page 7 for bed compatibility

*Bed frame not included

Model #	Price	Size
6514S	Call	70.5"D x 15.25"W x 7.25"H

BED ACCESSORIES




Wall Ladder

- Choice of standard powder coat finish
- 1" x 1.5" steel tubing
- 9.75" x 58" hole pattern
- Wall mounted
- See chart on page 7 for bed compatibility


model #	Price	Size
6516	Call	14"W x 42"H

Model #	Price	Size	
6519	Call	14"W x 60"H	



Safety Rail

- Choice of standard powder coat finish
- 62" hole spacing on mounting bracket
- Requires drilling on some models
- See chart on page 7 for bed compatibility



Partition*

- Choice of standard powder coat finish
- Provides privacy between bunks set side by side -
- .625 particle board w/ 16-gauge steel frame (#6518) -
- 1" square steel tube stock w/ 14-gauge steel sheet (#6518S)
- See chart on page 7 for bed compatibility -

*Bed frame not included

Model #	Price	Size	Туре	
6518	Call	.75"D x 79"W x 34"H	Wood	
6518S	Call	1"D x 79"W x 34"H	Steel	

Please call textiles customer care for custom sizes.



Foam Core Mattress

- 1.8 lb. foam core IDL 35
- 210 denier nylon fabric w/laminated cellulose-based fire barrier cover in choice of blue or gray
- Antimicrobial, bacteria resistant, antifungal and flame resistant
- Fluid proof and stain resistant
- Three internal sealed seams; option of sealed or zippered fourth seam
- Passes CFR part 1633 of the Code of Federal Regulations
- Meets all current municipal, state and federal standards
- Compliant with RCW 70.76; does not contain Polyesterbrominated Diphenyl Ethers



Poly Fiber Core Mattress

- 100% flame retardant densified polyester fiber core
- Correct-Tick® 10-1 antibacterial ticking cover
- Non-allergenic, bacteria resistant, antimicrobial and antifungal
- Fluid proof and stain resistant
- Three internal sealed seams; option of sealed or zippered fourth seam
- Passes CFR part 1633 of the Code of Federal Regulations

Model #	Price	Size
M7630-4-B	\$164.00	30"W x 76"L x 4"H
M7630-5-B	\$180.00	30"W x 76"L x 5"H
M7630-6-B	\$263.00	30"W x 76"L x 6"H

Model #	Price	Size
4131	\$89.00	27"W x 76"L x 3.5"H
4136	\$92.00	27"W x 76"L x 6"H
4133	\$96.00	30"W x 72"L x 3.5"H
4132	\$93.00	30"W x 74"L x 3.5"H
4138	\$89.00	30"W x 76"L x 3.5"H
4139	\$121.00	30"W x 76"L x 6"H
4137	\$122.00	30"W x 80"L x 6"H



Clear View Mattress

- Flame retardant densified polyester fiber core
- Durable semi-clearw view non-slip ticking cover
- Non-allergenic, bacteria resistant, and antifungal
- Fluid proof and stain resistant
- Three internal sealed seams; option of sealed or zippered fourth seam
- Available flat or with built-in bump pillow



Neoprene Foam Core Mattress

- Flame retardant Neoprene foam core
- Correct-Tick® 10-1 antibacterial ticking cover
- Non-allergenic, bacteria resistant, antimicrobial and antifungal
- Fluid proof and stain resistant
- Three internal sealed seams; option of sealed or zippered fourth seam
- In compliance with ACA Standard 4-4213
- Passes CFR part 1633 of the Code of Federal Regulations

Model #	Price	Size	Model #	Price	Size
2140 (w/pillow)	\$83.00	30"W x 74"L x 3"H	2181	\$150.00	27"W x 76"L x 3"H
2140W0	\$78.00	30"W x 74"L x 3"H	2183	\$158.00	30"W x 74"L x 3"H

Antibacterial Pillow

- Flame retardant felted polyester batting
 Gray antibacterial Correck-Tick® cover
 Hypoallergenic
 Flame retardant perimeter tape
 Complies with CA Technical Bulletins #109, #121 and #129

Model #	Price	Size	
2212	\$9.50	20"W x 26"L	



Neoprene Pillow

- Flame retardant neoprene foam core
- Nylon ticking cover
 Hypoallergenic
 Antifungal

- CHEMSAFE (Chemical Industry Scheme for Assistance in Freight Emergencies)

Model #	Price	Size	
2280	\$21.18	18"W x 25"L	
2281	\$11.05	14"W x 22"L	



Polyester Pillow

- Flame retardant felted polyester batting
- Standard ACA ticking cover
- Hypoallergenic

Model #	Price	e Size
11	\$9.40	0 20"W × 26"L



(#6532R)

- Enclosed shelves

Table Desk

(R)ight or (L)eft shelf orientation
12- and 14-gauge sheet steel
Tubular steel legs and bracing

- Choice of standard powder coat finish

- Includes wall mount flange
- Two front legs incorporate bolt-down flanges

Model #	Price	Size	
6532R	Call	15.5"D x 36"W x 31.25"H	
6532L	Call	15.5"D x 36"W x 31.25"H	



(#6531R)

Table Desk with Swing-arm Seat

- Choice of standard powder coat finish
- Enclosed shelves
- (R)ight or (L)eft seat orientation
 12- and 14-gauge sheet steel
 Tubular steel legs and bracing

- Includes wall mount flange
- Two front legs incorporate bolt-down flanges

Model #	Price	Size	
6531R	Call	15.5"D x 36"W x 31.25"H	
6531L	Call	15.5"D x 36"W x 31.25"H	





A. Two-person square table

B. Four-person square table





C. Five-person round pedestal table D. Six-person round pedestal table

Outdoor Metal Pedestal Tables

- Fully enclosed welded 12-gauge steel construction
- 12" diameter seats; 18" height
- Seat arms are 3" square steel tubing
- Fully welded pedestal column
- 1/4" steel plate base
- Table requires mounting to appropriate surface (mounting hardware not included)
- Choice of standard powder coat color finish

Upcharge options:

- Stainless steel tabletop and seats
- Custom color
- Inbed mount

Dimensions A. Two-Person Model # Description Top Width Top Depth Height Price 6521 Square Pedestal - 2 stools 36" 18" 30" Call B. Four-Person Dimensions Model # Description Top Width Top Depth Height Price 6523 Square Pedestal - 4 stools 36" 36" 30" Call C Eive Dereen Dimonsions

0. IIV6-I	613011		Dimensions		
Model #	Description	Top Diameter	Diameter	Height	Price
6525	Round Pedestal - 5 stools	52"	78"	30"	Call

D. Six-Pe	rson		Dimensions		
Model #	Description	Top Diameter	Diameter	Height	Price
6526	Round Pedestal - 6 stools	52"	78"	30"	Call



E. Four-person square spider base table



F. Five-person round spider base table



G. Six-person round spider base table

Outdoor Metal Spider Base Tables

- Fully enclosed welded 12-gauge steel construction
- 12" diameter seats; 18" height
- Seat arms are 3" square steel tubing
- Seat posts are 2" square tubing
- Table requires mounting to appropriate surface (mounting hardware not included)
- Choice of standard powder coat color finish

Upcharge options:

- Cross bracing available
- Stainless steel tabletop and seats
- Custom color

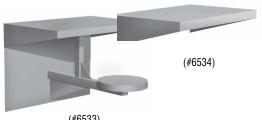
E. Four-Person			Dimensions		
Model #	Description	Top Width	Top Depth	Height	Price
6524	Square Spider Base - 4 stools	36"	36"	30"	Call
F. Five-Pe	erson		Dimensions		
F. Five-Po Model #	erson Description	Top Diameter	Dimensions Diameter	Height	Price
					Price Call
Model #	Description	Top Diameter	Diameter	Height	

G. Six-Pe	rson		Dimensions		
Model # Description		Top Diameter	Diameter	Height	Price
6527	Round Spider Base - 6 stools	52"	78"	30"	Call

Wall Mounted Table with Seats

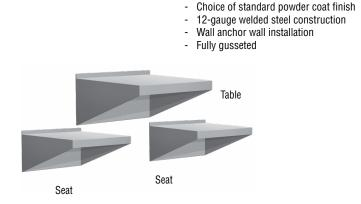
- Choice of standard powder coat finish
- 12-gauge steel construction
- Includes holes for wall mounting -
- 12" round fixed seat

Wall Mounted Table



(#6533)

Model #	Price	Size
6533	Call	20"D x 30"W x 22.25"H
6534	Call	20"D x 32"W x 10"H



Model #	Price	Table Size	Seat Size
6522	Call	18"D x 24"W x 10"H	18"D x 12"W x 10"H



(#6543)

Heavy duty hinge folds up (#6544) 7" projection from wall when folded

Floor Mounted Stool

12" round seat

Choice of standard powder coat finish

12-gauge welded steel construction

.25" plate steel mounting flange

Embedded mount available

V			
# John Model	Price	Size	

-

_

Model #	Price	Size
6541	Call	12"W x 18"H

Model #	Price	Size	Туре
6543	Call	20"D × 12"W	Fixed
6544	Call	24"D x 12"W	Collapsible

Pedestal Base Bench

Size

48"D x 12"W x 18"H

- Choice of standard powder coat finish
- 12-gauge welded steel construction _
- .25" plate steel mounting flanges -
- Available as embedded mount



Steel Mirror

- Choice of standard powder coat finish
- Single piece of 18-gauge polished stainless steel
- Holes for wall mounting



Model #

6542

Price

Call

Model #	Price	Size	Mirror Surface
6575	Call	Sm (.25"D x 9.5"W x 11.25"H)	8"W x 9.75"H
6576	Call	Lg (.25"D x 11.25"W x 11.25"H)	9.75"W x 15.75"H

Wall Mounted TV Shelf

Holes for wall mounting


Holes for cable routing

Choice of standard powder coat finish

12-gauge steel welded construction

Wall Mounted TV Stand

- Choice of standard powder coat finish
- 12-gauge steel welded construction
- Holes for wall mounting
- Holes for cable routing




Model #	Price	Size
6551	Call	15"D x 16"W x 12"H

Model #	Price	Size
6552	Call	28"D x 32"W x 16"H
6553	Call	30"D x 36"W x 18"H

-

Wall Mounted Shelf w/Hooks



Model #	Price	Size
6562	Call	10"D x 18"W x 12"H



Wall Mounted Shelf

- Choice of standard powder coat finish
- 12-gauge steel welded construction
- 10 hanger slots Break-away hooks available as option
- Holes for wall mounting

Model #	Price	Size
6564	Call	8"D x 30"W x 10"H



Price

Call

Model #

6561

Wall Mounted Shelving

- Choice of standard powder coat finish
- Six shelves
- Bottom-mounted hanger bar
- Holes for wall mounting

Size

15.5"D x 30"W x 36"H

- Break-away hooks available
- 12-gauge steel welded construction



Footlocker

- Choice of standard powder coat finish
- 16-gauge spot welded construction
- Integral handles and padlock hasp
- Integral stops hold lid upright
- Fits under our standard sized beds

	Model #	Price	Size
_	6571	Call	16"D x 30"W x 11"H



Department of Corrections PO Box 41115 Olympia, Washington 98504

700-CA001 (R 8/2023)

Programming Security Chair

Correctional Industries' Programming Security Chair affords the opportunity to provide therapeutic programming and education to high security incarcerated individuals. It is designed with officer safety and institutional security in mind. The individual is able to sit and work easily under full restraint. Rotation of the desk allows the officer to maintain eye contact with the individual. Five indexed locking positions allow writing surface to be optimally positioned accomodating a wide range of users.

For more information about these chairs, contact your account executive.





Click here to view a <u>demonstration video</u> or go to: https://www.washingtonci.com/publications-literature-programing-security-chair-sell-sheet.html